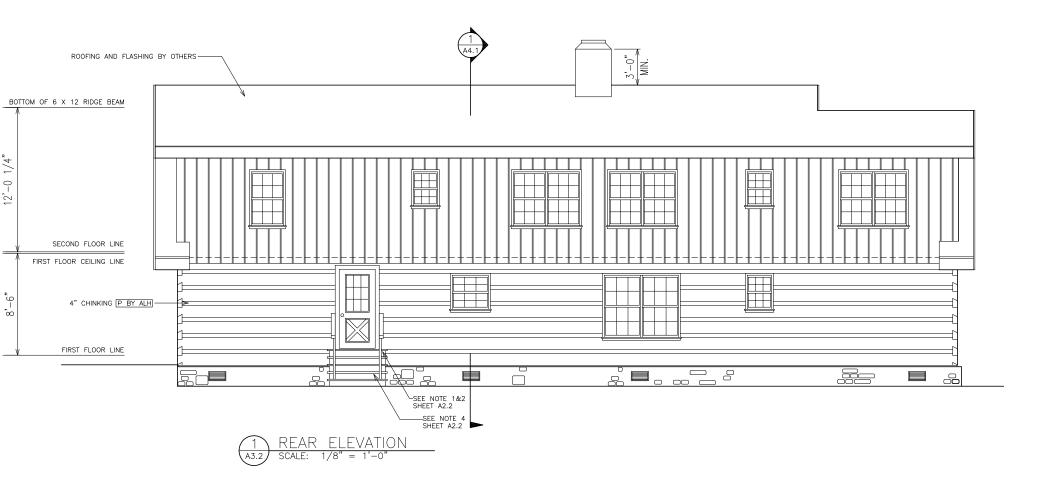
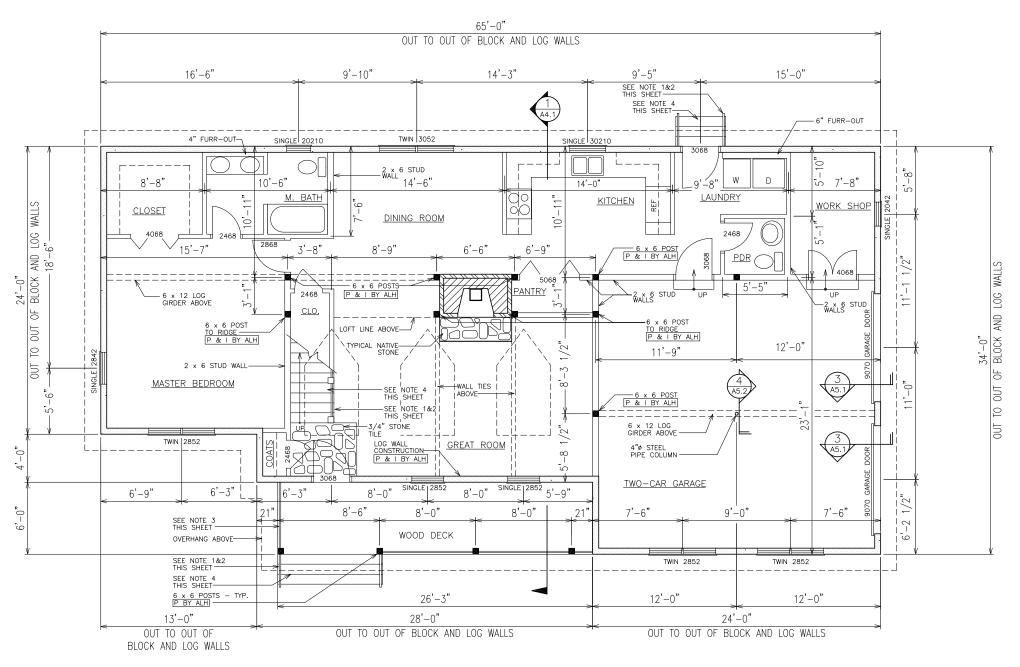


COPYRIGHT 2004: This document has been prepared exclusively for Appalachian Log Homes, Inc. Any reproduction and or reuse of this document without the express written consent of Appalachian Log Homes is prohibited and unlawful.



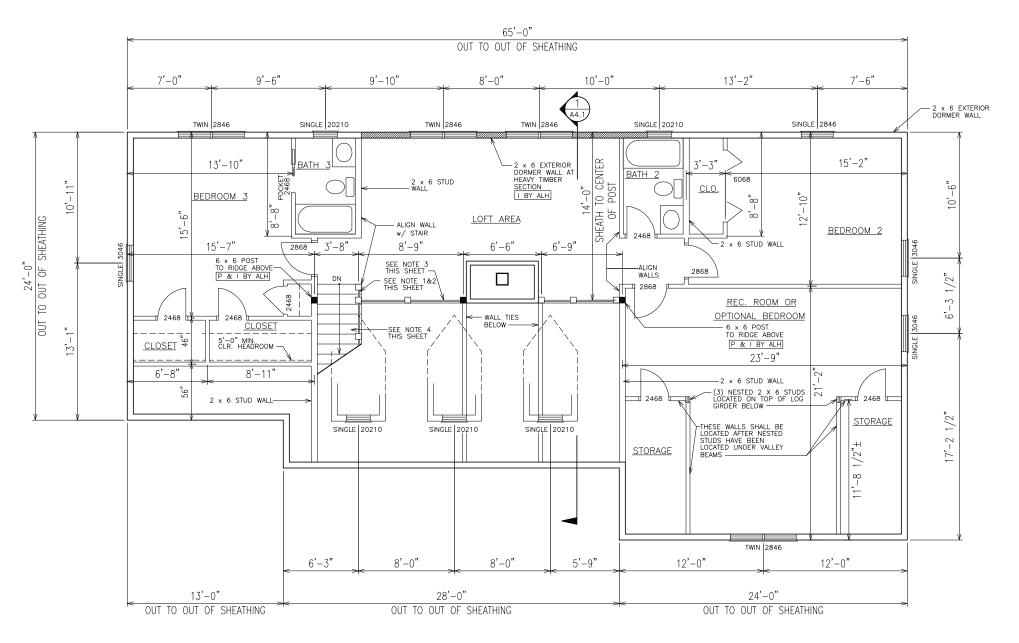


1 FIRST FLOOR PLAN BLUEFIELD

A2.2 SCALE: 1/8" = 1'-0"

FIRST FLOOR SQUARE FOOTAGE: 1372 SQ.FT. SECOND FLOOR SQUARE FOOTAGE: 1496 SQ.FT. TOTAL FLOOR SQUARE FOOTAGE: 2868 SQ.FT. GARAGE SQUARE FOOTAGE: 540 SQ.FT.

COPYRIGHT 2004: This document has been prepared exclusively for Appalachian Log Homes, Inc. Any reproduction and or reuse of this document without the express written consent of Appalachian Log Homes is prohibited and unlawful.



1 SECOND FLOOR PLAN BLUEFIELD

A2.4 SCALE: 1/8" = 1'-0"